

Specification Sheet - Version: 1.0 Chroma-Q[®] Inspire **External Control Box** Part No: CHINHLCTRLBOX

DESCRIPTION

The control box shall provide addressing and remote control for the Chroma-Q Inspire Terminal Strip & Inspire Mini Terminal Strip fixtures.

The control box shall be a 19" rack mount enclosure with a height 2U. The control box shall accept a control input compatible with PLASA DMX512 protocol.

The control box shall be for use in lighting systems using the Inspire Terminal Strip Range of products.

The control box will provide three data outputs to allow control of up to 32 fixtures for each wire run (96 max. per system).

FEATURES

- Provides control signal to selected fixtures through emergency power in the event of mains loss
- Color touch screen user interface
- Low power draw
- Convection cooled

ORDERING INFORMATION

CHINHLCTRLBOX: Chroma-Q Inspire External Control Box

OVERALL SPECIFICATIONS

Net Dimensions Width: 483mm / 19" Height: 88mm / 3.5" (without fixings):

Depth: 254mm / 10"

Net Weight: 2.5kg / 5.5lb

Shipping Dimensions: Width: 533mm / 21"

Height: 317.5mm / 12.5" Depth: 33.5mm / 5.25"

Shipping Weight: 3.3kg / 7.3lb Power Supply: Built-in

Power Input Rating: 100-240V AC 50-60Hz .4A

Power Factor:

4.6W @ 120V AC; 9W @ 230V AC Power Consumption: Inrush Current: 11A @ 120V AC; 23A @ 230V AC 4.6W @ 120V AC: 9W @ 230V AC Idle Power Consumption:

Typical Power & Current: Measurements done with all LEDs at maximum

intensity. Measurements made at nominal volt

age. Allow for a deviation of +/- 10%.

Power Connector In/Out: Input only: Internal Terminal Block

Transfer Power Input from Generator: Internal

Terminal Block

Data Connectors In/Out: Output: Terminal Block

Input & Thru: XLR5

Max Cable Run: See ANSI E1.27-1 - 2006 / BSR E1.27-2

ANSI E1.11 USITT DMX 512-A Control Protocol:

Cooling System: Convection Operating Temperature: 0°C to 40°C

Construction: Powder-coated aluminium

Colour: Black IP Rating: IP20

Approvals: CISPR 22/EN55022 & CISPR 24/EN55024,

> ICES-003 Issue 4:2012 / FCC Part 15 Subpart B:2014, CSA C22.2 No. 166-M1983: R2013, UL 1573:2003 R2014, IEC 60598-2-17

Control Modes: RGBW single,

RGBW output, Tungsten, LookStore

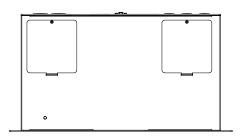
Dimming Curve: Theatrical

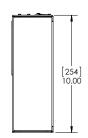


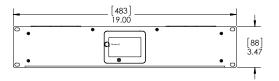
Specification Sheet - Version: 1.0 Chroma-Q® Inspire

External Control Box Part No: CHINHLCTRLBOX

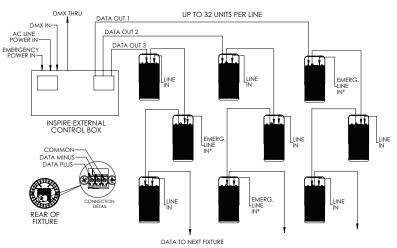








Typical System Diagram



Notes

- For DMX and data wires, use Belden 9729, CAT5e/6 or equal
 Maximum DMX cable length from DATA OUT 1/2/3 to 1st fixture
 must not exceed 500 ft/152 m

 IMPORTANT: Termination resistor REQUIRED on first fixture in data
 run, see user manual for details
 Emergency power in is the input connection from the alternative
 power source for emergency shown as an example only,
 not used on all projects



Chroma-Q and all associated product names are recognised trademarks, for more information visit www.chroma-q.com/trademarks. The rights and ownership of all trademarks are recognised. Whilst every effort has been made to ensure that the information is correct, Chroma-Q accepts no liability for errors or omissions. Technical specifications and data are provided for guidance only. Because we constantly aim to improve our products, we reserve the right to amend or alter at any time and without prior notice, the specifications of any product. E80E.