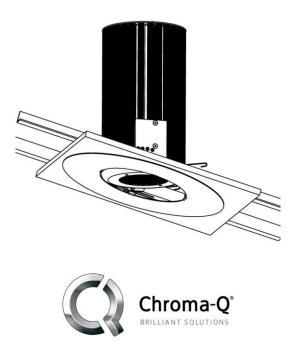
Installation Guide Chroma-Q[®] Inspire™ Blind Sloped Ceiling Mount



For Use With:

CHINSIK15B, CHINSIK15W, CHINSIK30B, CHINSIK30W (Model: 632-9300, 632-9301, 632-9305, 632-9306)

Installation Disclaimer:

- 1. Installation should be carried out by an experienced professional. The instructions below are provided for information only.
- 2. All work should be verified to meet Local and National Building Regulations, and Health and Safety Standards in particular.
- 3. Ensure that the specified torque is applied to fasten the Trim Ring and Angle Supports.
- 4. The Angle Supports of the Inspire fixture must be fastened to the ceiling with the appropriate load capacity.
- 5. The use of a safety rated chain or other arrest cable is strongly recommended as per standard rigging practice.

Items	Part Number	QTY
Trim Ring Inspire	632-0055 or 632-0057 (0-15°) 632-0056 or 632-0058 (20-30°)	1
Cross Brace	632-0060	2
Bracket Hook	632-0050	2
Angle support ceiling mounting	632-0041	2
Corner Hook LH	632-0065	1
Corner Hook RH	632-0066	1
Bracket attachment LH	632-0070	1
Bracket attachment RH	632-0071	1
Spring Plunger 3/8" - 16	338-5225-2	1
Binding Post 5/16"	331-5675-2	2
Screw M3 x 6 PH PLPS SS A2	430-1506-2	12
Screw M5 x 20 FHSCS ST	450-1120-5	4

1. KIT CONTENTS

2. Tools Required

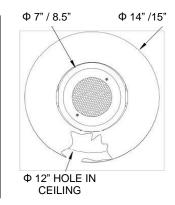
Screwdriver with PH#1 for the M3 screw (Minimum torque: 5.5 in-lb.)

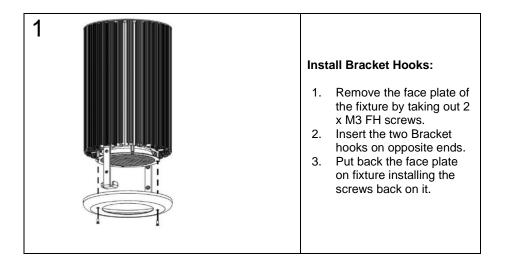
Screwdriver with Hex 5/32" for the 1/4-20" flanged button head socket screw (Minimum torque: 48 in-lb.)

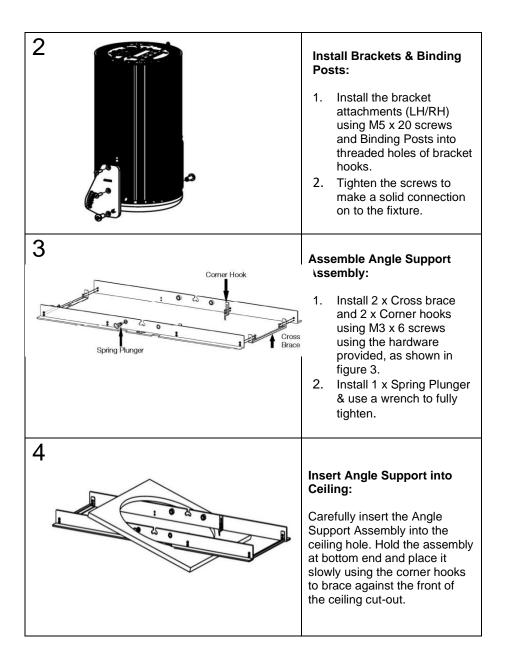
3. Installation Guide

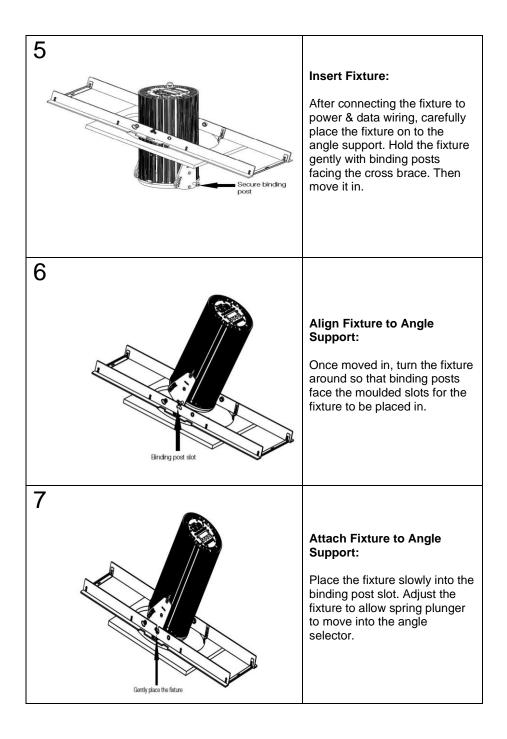
Hole Sizing Reference (inches/cm) Note: - Ceiling hole size: 12" / 30.5 cm

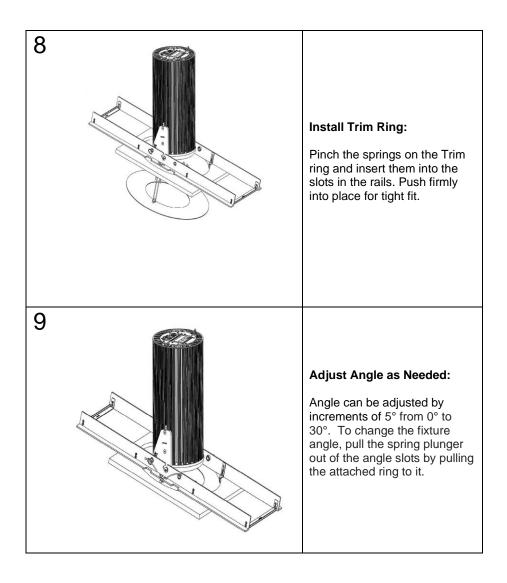
- For 0-15° (632-0055 / 632-0057) Trim Ring outer diameter: 14" / 35.5 cm Trim Ring inner diameter: 7.5" / 19 cm
- For 20-30° (632-0056 / 632-0058) Trim Ring outer diameter: 15" / 38 cm Trim Ring inner oval cut-out: major axis Length 8.5" / 21.5 cm minor axis Length 7" / 18 cm











Approvals & Disclaimer

CE

The information contained herein is offered in good faith and is believed to be accurate. However, because conditions and methods of use of our products are beyond our control, this information should not be used in substitution for customer's tests to ensure that Chroma-Q products are safe, effective, and fully satisfactory for the intended end use. Suggestions of use shall not be taken as inducements to infringe any patent. Chroma-Q sole warranty is that the product will meet the Chroma-Q sales specifications in effect at the time of shipment. Your exclusive remedy for breach of such warranty is limited to refund of purchase price or replacement of any product shown to be other than as warranted.

Chroma-Q reserves the right to change or make alteration to devices and their functionality without notice due to on-going research and development.

The Chroma-Q Inspire range has been designed specifically for the lighting industry. Regular maintenance should be performed to ensure that the products perform well in the entertainment environment.

If you experience any difficulties with any Chroma-Q products please contact your selling dealer. If your selling dealer is unable to help please contact support@chroma-q.com. If the selling dealer is unable to satisfy your servicing needs, please contact the following for full factory service:

Outside North America: Tel: +44 (0)1494 446000 Fax: +44 (0)1494 461024 support@chroma-q.com North America: Tel: +1 416-255-9494 Fax: +1 416-255-3514 support@chroma-q.com

For further information please visit the Chroma-Q website at www.chroma-q.com.

Chroma-Q and Uploader are trademarks, for more information on this visit www.chroma-q.com/trademarks.

The rights and ownership of all trademarks are recognised.